## Uno Minda Limited (Formerly known as Minda Industries Ltd.)



Ref. No. Z-IV/R-39/D-2/NSE/207 & 174

Date: 18/05/2023

National Stock Exchange of India Ltd.	BSE Ltd.
Listing Deptt., Exchange Plaza,	Regd. Office: Floor - 25,
Bandra Kurla Complex, Bandra (E),	Phiroze Jeejeebhoy Towers,
Mumbai - 400 051	Dalal Street, Mumbai-400 001.
NSE Scrip: UNOMINDA	BSE Scrip: UNOMINDA, 532539

#### **Sub: - Investor Presentation**

Dear Sirs,

Enclosed please find the Investor Presentation Q4 FY 2023.

The copy of the aforesaid Investor Presentation is also available on the website of the Company <a href="https://www.unominda.com">www.unominda.com</a>

Delhi

This is for your information and record please.

Thanking you,


Yours faithfully, For Uno Minda Limited

Tarun Kumar Srivastava

Company Secretary & Compliance Officer

BRivas taves

Encl: As above.



### SAFE HARBOR



This presentation and the accompanying slides (the "Presentation"), has been prepared by Uno Minda Limited (the "Company"), solely for information purposes and do not constitute any offer, recommendation or invitation to purchase or subscribe for any securities, and shall not form the basis or be relied on in connection with any contract or binding commitment whatsoever. No offering of securities of the Company will be made except by means of a statutory offering document containing detailed information about the Company.

This Presentation has been prepared by the Company based on information and data which the Company considers reliable, but the Company makes no representation or warranty, express or implied, whatsoever, and no reliance shall be placed on, the truth, accuracy, completeness, fairness and reasonableness of the contents of this Presentation. This Presentation may not be all inclusive and may not contain all of the information that you may consider material. Any liability in respect of the contents of, or any omission from, this Presentation is expressly excluded.

Certain matters discussed in this Presentation may contain statements regarding the Company's market opportunity and business prospects that are individually and collectively forward-looking statements. Such forward-looking statements are not guarantees of future performance and are subject to known and unknown risks, uncertainties and assumptions that are difficult to predict. These risks and uncertainties include, but are not limited to, the performance of the Indian economy and of the economies of various international markets, the performance of the auto ancillary industry in India and world-wide, competition, the company's ability to successfully implement its strategy, the Company's future levels of growth and expansion, technological implementation, changes and advancements, changes in revenue, income or cash flows, the Company's market preferences and its exposure to market risks, as well as other risks. The Company's actual results, levels of activity, performance or achievements could differ materially and adversely from results expressed in or implied by this Presentation. The Company assumes no obligation to update any forward-looking information contained in this Presentation. Any forward-looking statements and projections made by third parties included in this Presentation are not adopted by the Company and the Company is not responsible for such third-party statements and projections.

## **CONTENT**



1	Industry Highlights	04
2	Operational Highlights	05
3	Financial Highlights	07
4	Business Review	13
5	EV Specific Product Update	18
6	Uno Minda Potential Kit Value	22
7	Annexures	23
8	Overview: Uno Minda Group	26

### **INDUSTRY HIGHLIGHTS**





# Passenger Vehicle reached record production:

Production volumes for all vehicles segment grew on YoY basis except 2W.

Production Volumes in 2W decline marginally QoQ PV sales hit a new high resulting from New launches and better product availability

# EV Penetration reached 4.5% in 2W segment:

Total EV registration grow to 1.18 Mn in FY 23, up 157% on annual basis

2W which accounts for 62% of total registration grew by 187%

# Easing off Supply Chain Pricing Pressure:

Supply chain issues have eased off significantly with minimal impact on production volume

Pricing Pressure have also started to ease out as the commodities soften

#### **OBD 2 Norm kicks in:**

OBD 2 kicks in w.e.f. 1st April 2023 led to marginal price increase of vehicles

## KEY OPERATIONAL HIGHLIGHTS FOR THE QUARTER





# Acquisition of Kosei Joint venture entities

Completed acquisition of remaining stake in Minda Kosei Aluminum (MKA), becomes 100% subsidiary. Announced merger of MKA, KMA and KMM with the company to drive consolidation and synergies

# New order win for 4W lighting and EV Products

We continue to build strong order book for 4 Lighting as well as for EV Specific products

# Commissioning of 30K 4W Alloy wheel line in Gujarat.

The company also commissioned 30K expansion line in Gujarat expanding its capacity from 295,000 wheels per month to 325,000.



## KEY FINANCIAL HIGHLIGHTS FOR THE QUARTER



Revenues increased by 20% Y-o-Y to

Rs 2,889 Cr

for the quarter

EBITDA higher by 16% Y-o-Y to

**Rs 319 Cr** 

for the quarter



**EBITDA** margin

at **11.1%** 

for the quarter

PAT (UML share) increased by 27% on Y-o-Y basis to

**Rs 183 Cr** 

for the quarter

### **KEY FINANCIAL HIGHLIGHTS FOR THE YEAR**



Revenues increased by 35% Y-o-Y to

Rs **11,236** Cr

EBIDTA higher by ~40% Y-o-Y to

PAT (UML share) increased by 84% on Y-o-Y basis

Rs **1,242** Cr



EBIDTA margin higher by 40 bps on Y-o-Y at

at **11.1**%

Rs **654** Cr

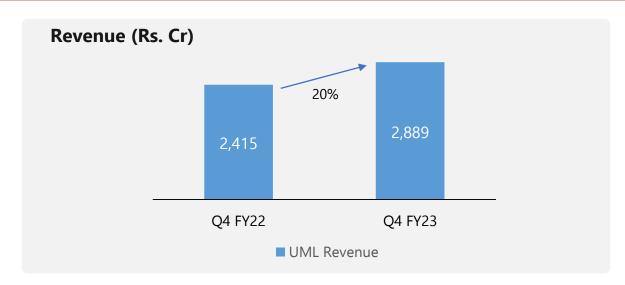
Recommended Final Dividend of

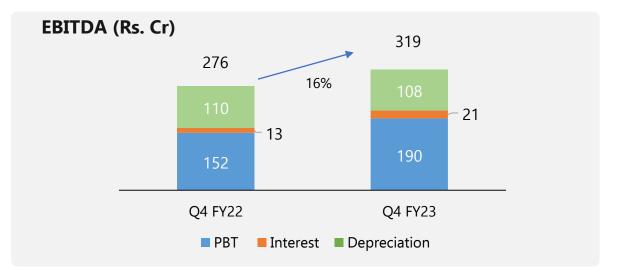
Rs 1.0 per share

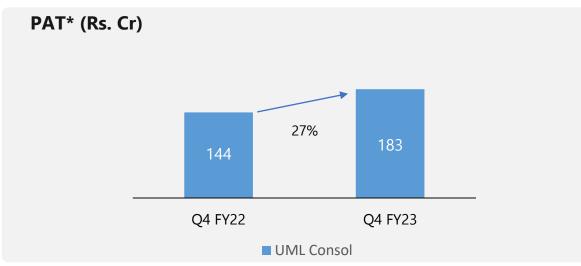
Dividend payout of 13.1%

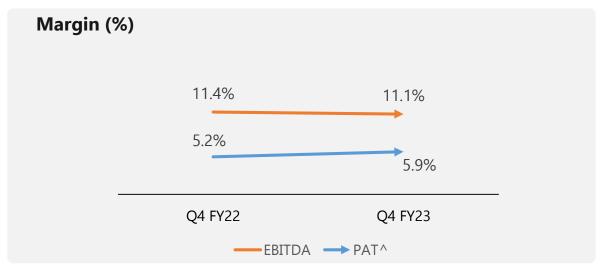
## **CONSOLIDATED FINANCIAL HIGHLIGHTS – Q4 FY23**





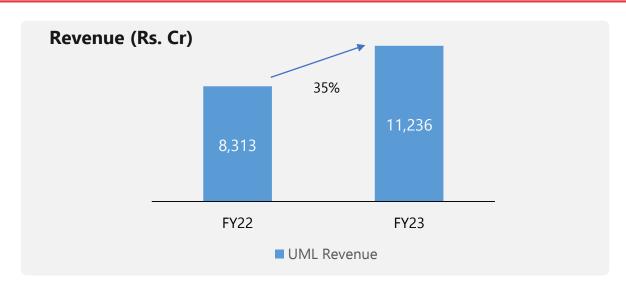


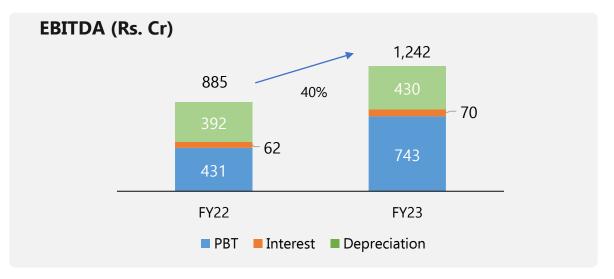


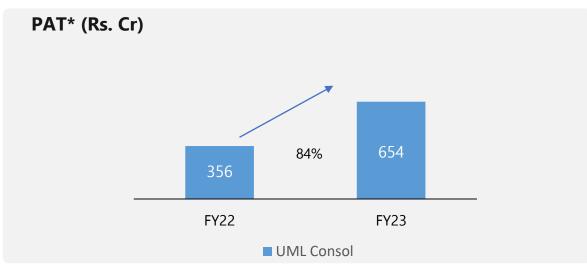


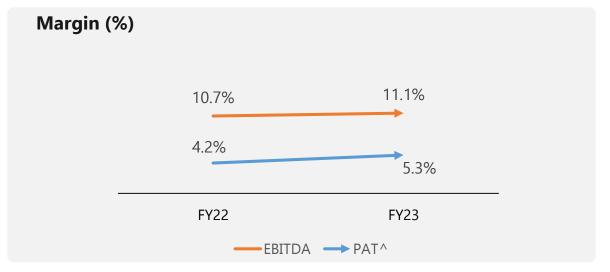
### **CONSOLIDATED FINANCIAL HIGHLIGHTS – FY23**







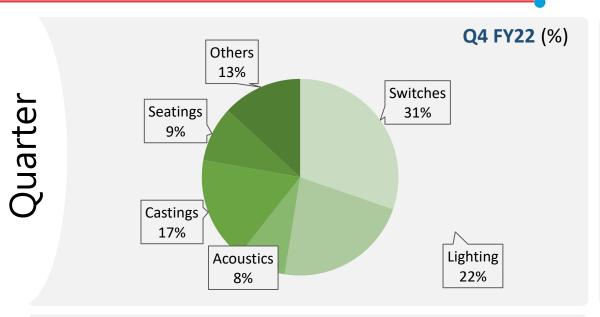


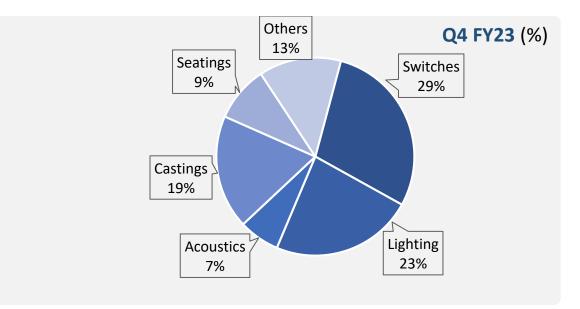


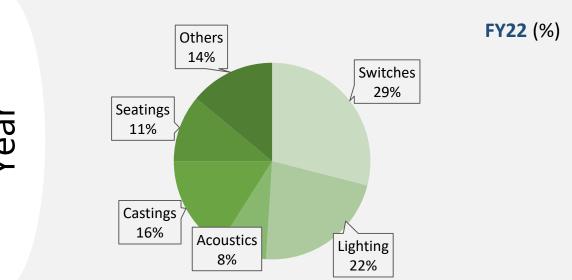
<sup>\*</sup>PAT UML Share

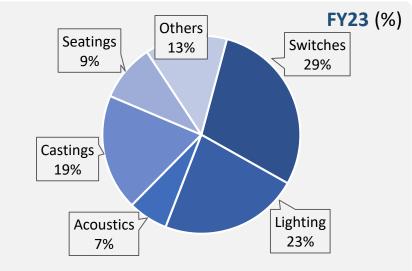
### **DIVISION-WISE REVENUE MIX**







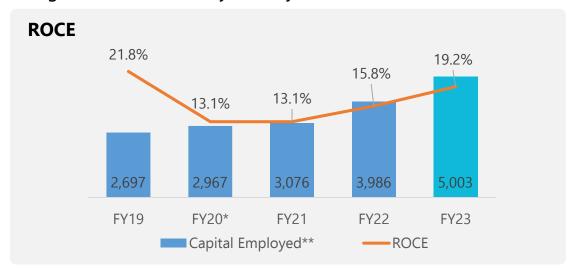


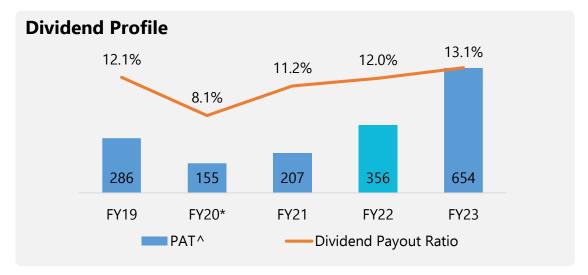


### FINANCIAL INDICATORS

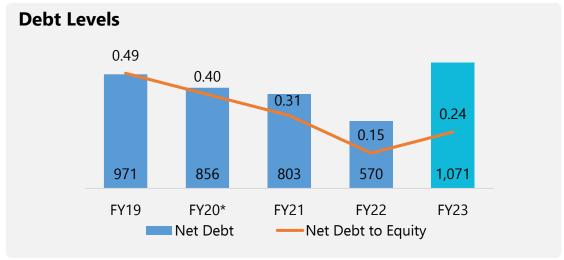


Building Shareholder Value year on year...



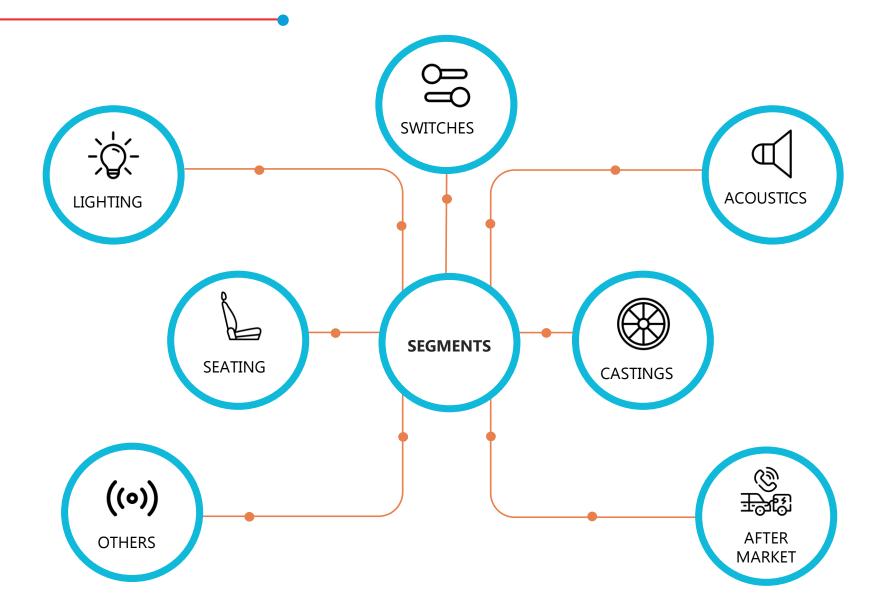


Growth without stressing the Balance Sheet...



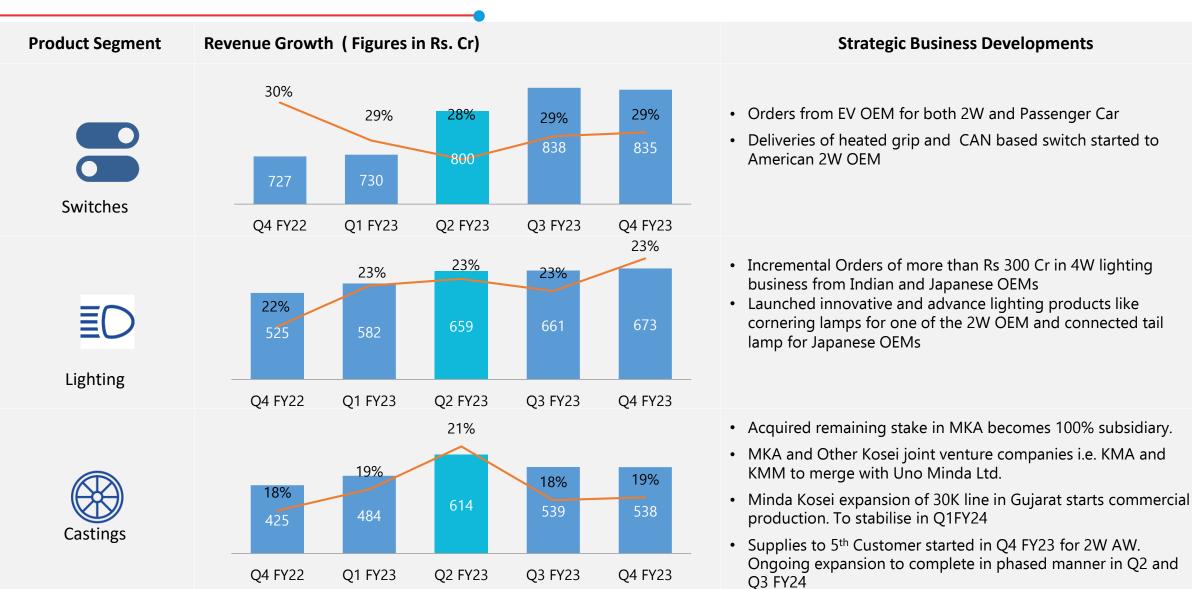
### **BUSINESS REVIEW**





### **BUSINESS REVIEW**





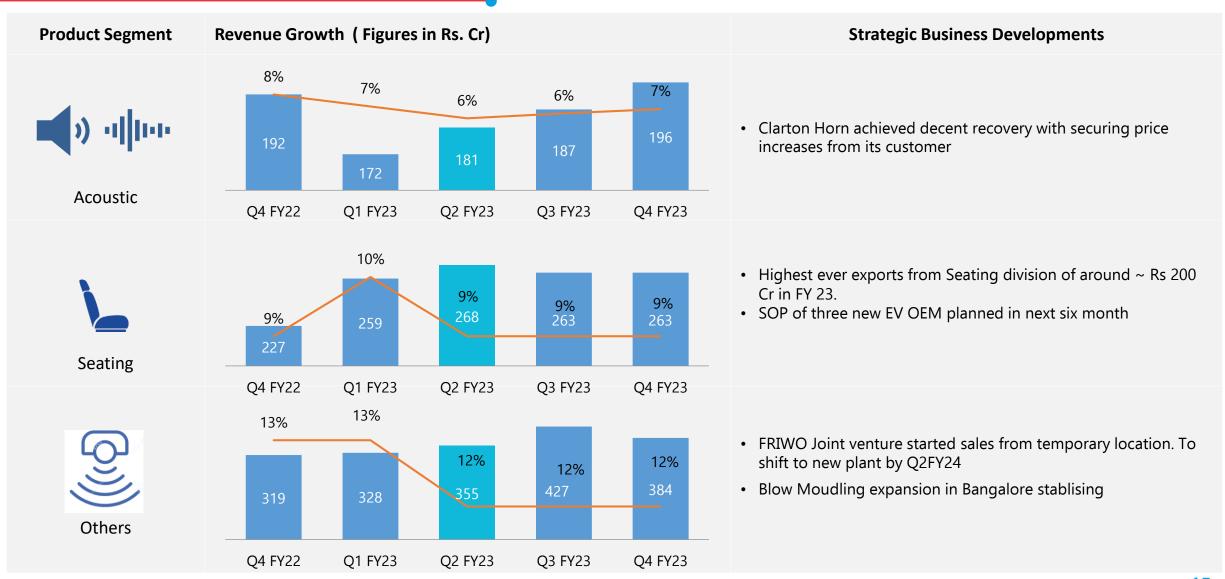
Revenue Share

• Supplies to PV OEM started from Casting division.

Revenue

### **BUSINESS REVIEW**



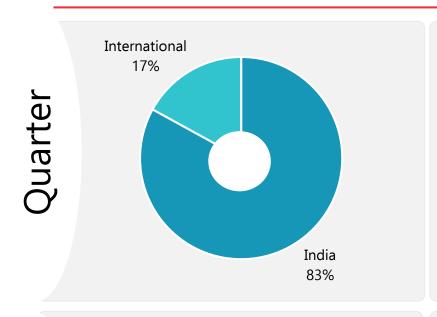


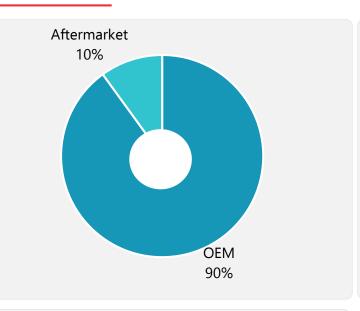
Revenue Share

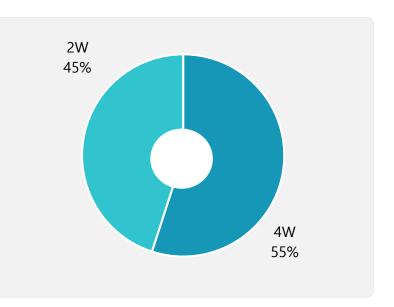
Revenue

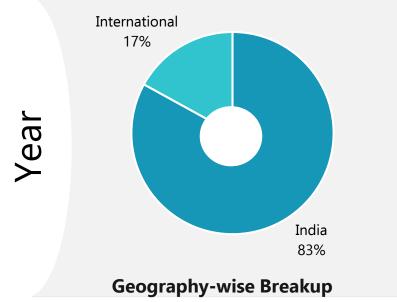
### **REVENUE BREAKUPS**

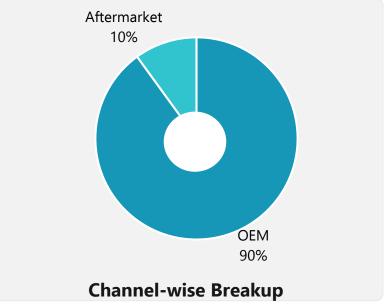


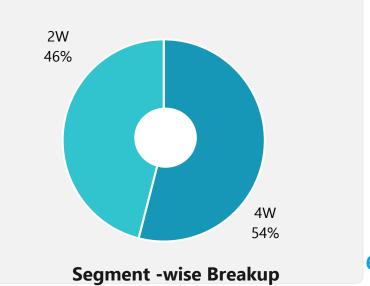












### **AFTERMARKET- EXPANDING B2C BUSINESS**



#### **Key Highlights**

- Revenue of Rs. 281 Cr during the quarter
- Leadership position in major products categories
- Strong brand recall with loyal customer base
- Continuous expansion of existing Product portfolio & addition of new product lines- Alloys, Infotainment, Seating, Air Braking etc.

#### 6,500+ SKUs

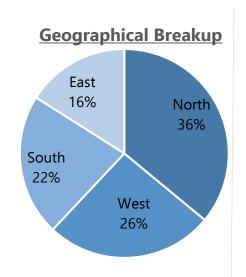
Switches, Horns, Lightings, Batteries, Filter, Indicator, Bulbs, RVMs, Braking, Shocks & struts and Accessories

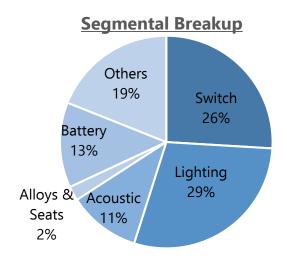
### 150,000+

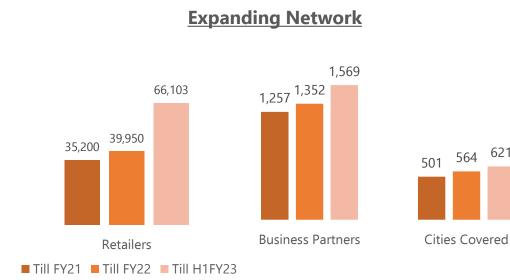
Workshops

### **6 Export Regions**

Exporting to SAARC, ASEAN, EU, LATAM, MENA & Africa







## **UNO MINDA's EV PRODUCT PORTFOLIO (2W & 3W)**



Low Voltage EV Products (48V to 96V)



# **Products under Production and supply**

Battery Management System (BMS)
On Board Charger
Off Board Charger
RCD Cable
Body Control Module
Smart Plug
Telematics
Sound Box

#### **Orders received, SOP in H2FY24**

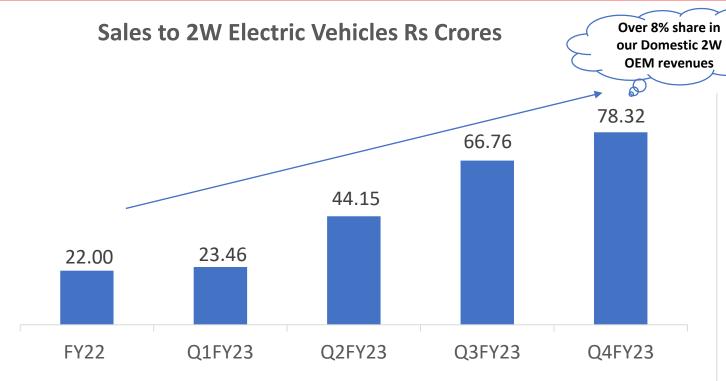
Motor Controllers
DC-DC Converter
Traction Motors

#### **Under Development**

**Battery Packs** 

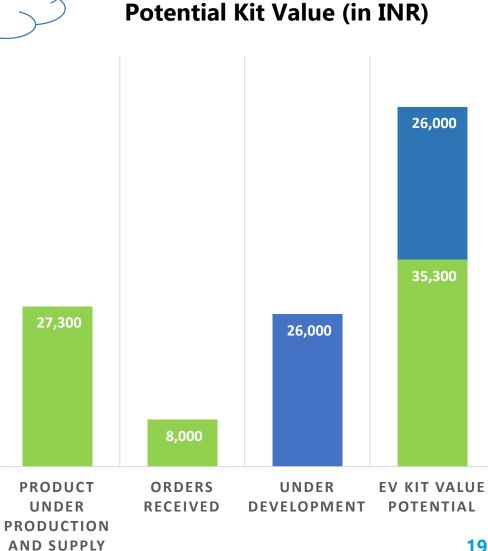






#### **Peak Annual Order Value from EV OEM in Rs Crores**

Particulars	2 W	PV/CV	Total
EV Specific Components	695	264	959
Engine Agnostic Components	652	286	938
Total	1,347	550	1,897





## **Strategic Business Update**

- <u>Minda IConnect Merger:</u> The company has filed revised scheme with NCLT to give the benefit of bonus issuance made by Uno Minda Ltd to the shareholder of Minda iConnect. The NCLT has admitted the Company's application and ordered to obtain the shareholders and Creditors approval for above modification. Accordingly, a virtual meeting of shareholders and creditors of Uno Minda Limited and Minda I Connect Pvt. Ltd was held on 3rd May, 2023 and amendment in the swap ratio was approved by the creditors and shareholders of the respective company. NCLT final hearing was on May 15, 2023. Order is reserved.
- <u>Minda Kosei Aluminum Pvt Ltd:</u> The board of directors of the company at its meeting held on 20th Mar 2023 approved the amalgamation scheme of all the 3 entities MKA, KMA & KMM with Uno Minda. After that an application is filed with stock exchanges on 11th Apr 2023 for seeking NOC.
- MSBPL Demerger and HFRL Merger with Uno Minda Ltd: The Board of Directors of the Company in its Meeting held on May 24, 2022, approved the Scheme for merger of HFRL and MSBPL demerger. The Companies have filed a joint first motion application with Hon'ble NCLT on September 28, 2022. The Hon'ble NCLT vide its Order pronounced on January 25, 2023 has allowed the dispensation of the meetings of the Shareholders and creditors of the Companies. The Companies have filed a second motion application with Hon'ble NCLT on February 7, 2023.

The Hon'ble NCLT heard the matter on May 11, 2023. and final order is reserved.

• Merger of MTG with TG Minda: NCLT Jaipur bench has approved the merger however NCLT Delhi bench which is having jurisdiction over MTG has disallowed the order on the ground of Income tax observation. We have filed the appeal against NCLT Delhi Order in NCLAT on 18 Jan 2023. NCLAT has given favorable order and recommended to the NCLT for reconsidering of the Order. NCLT has heard the matter on May 1, 2023 and asked to get NOC from Principal Commissioner of Income Tax. Next date of hearing is June 12, 2023.

# **Capital Expansion Update**

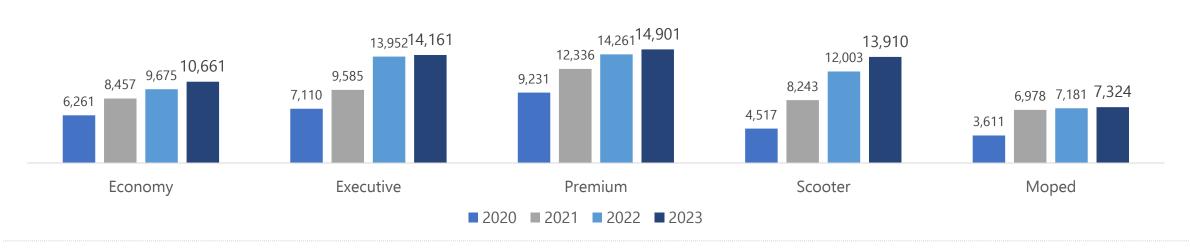


Product Line	Entity	Total Cost (In Crs)	Location	Capacity	Expected SOB	Update
4W Alloy Wheels	Minda Kosei Aluminum Wheels	74	Ahmedabad	30k Wheels p.m.	Q2 FY24	Commenced and under stabilisation
4W Alloy Wheels	Minda Kosei Aluminum (MKA)	190	Bawal	60k Wheels p.m.	Q2 FY25	Project announced
2W Alloy Wheels	Uno Minda Ltd	190	Pune	2 MN Wheels p.a.	Q1 FY24 Phase 1	Capex on track
4W Lighting	Minda Industries Vietnam (MIVCL)	37	Hanoi, Vietnam	New Lighting Facility	Q1 FY24	Capex on track
4W Lighting	Uno Minda Limited	400 (Phase I – 230 Cr)	Pune	New Lighting Facility	Q4 FY24	Land Acquisition completed. Construction to start To be spend over 5 years
4W Switches	Mindarika Pvt Ltd	73	Chennai	Brownfield expansion	Q2 FY24	Capex on track
4W Switches	Mindarika Pvt Ltd	110	Gurugram	New Switch Facility	Q3 FY24	Land Acquisition completed. Construction on track
EV Specific	Buehler Motor JV	110	Bawal	Traction Motor Production Facility	Q4 FY 24	Capex on track To be spend over 5 years
EV Specific	UnoMinda EV Systems Pvt Ltd	390	Gurugram	New facility for EV specific products	Q2 FY24 Phase I	Construction started To be spend over 6 years
Blow Moulding	Minda Kyoraku Ltd	90	Bengaluru	Blow Moulding and Paint Shop Facility	Q4 FY23	Commenced and under stabilisation

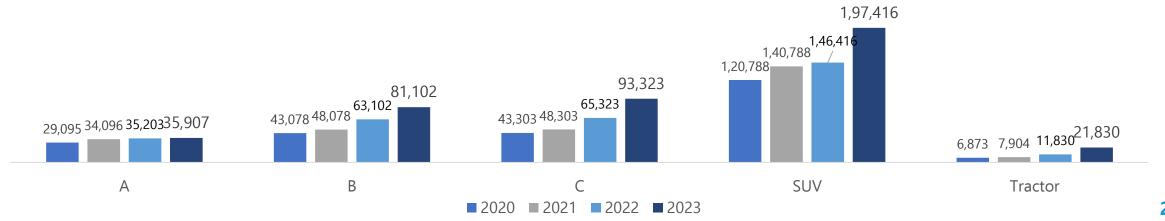
### **Potential Kit Value - UNO MINDA**



### Kit Value – 2 Wheelers



### Kit Value – 4 Wheelers





## **CONSOLIDATED PROFIT & LOSS STATEMENT**



Particulars (Rs. Cr)	Q4 FY23	Q3 FY23	QoQ%	Q4 FY22	YoY%	FY23	FY22	YoY%
Revenue from Operations (Net of Excise)	2,889	2,915	-1%	2,415	20%	11,236	8,313	35%
Raw Material	1,860	1,843		1,547		7,224	5,272	
Employee Cost	383	371		332		1,460	1,207	
Other Expenses	327	363		260		1,310	949	
EBITDA	319	338	-6%	276	16%	1,242	885	40%
EBITDA Margin	11.1%	11.6%	-56 bps	11.4%	-36 bps	11.1%	10.7%	40 bps
Other Income	19	4		23		49	63	
Depreciation	108	115		110		430	392	
EBIT	230	227	1%	188	22%	861	557	55%
EBIT Margin	8.0%	7.8%	17 bps	7.8%	16 bps	7.7%	6.7%	97 bps
Finance Cost	21	13		13		70	62	
Profit before Share of Profit/Loss of JVs and Tax	209	215	-3%	175	20%	791	494	60%
PBT Margin	7.2%	7.4%	-13 bps	7.2%	0 bps	7.0%	5.9%	110 bps
Tax	40	66		48		191	147	
Profit before Share of Profit/Loss of JVs	170	149	-3%	127	20%	600	347	60%
PAT Margin %	5.9%	5.1%	77 bps	5.2%	63 bps	5.3%	4.2%	116 bps
Share of Profit/Loss of JVs	24	25		29		100	65	
Net profit/(loss) after share of profit/(loss) of associates / joint ventures (A)	194	174	12%	156	24%	700	413	70%
PAT attributable to:				0		0	0	
- Owners of MIL	183	162	13%	144	27%	654	356	84%
- Non Controlling Interests	11	12		12		47	57	
Other Comprehensive Income	13	42		16		78	22	
Total Comprehensive Income	207	216	-4%	172	21%	778	435	79%
TCI Margin %	7.2%	7.4%	-21 bps	7.1%	6 bps	6.9%	5.2%	169 bps

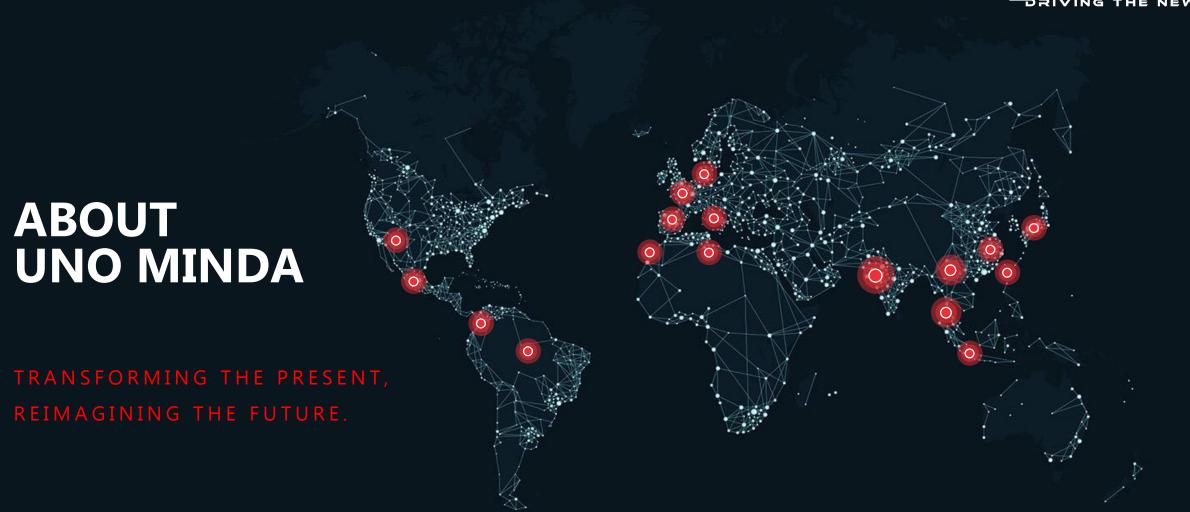




Particulars Particulars	FY23	FY22
Particulars	(Unaudited)	(Audited)
ASSETS		
1. Non-current assets		
Property, plant and equipment	2,473	2,021
Right-of-use assets	252	215
Capital work-in-progress	291	335
Investment Properties	12	
Goodwill	310	284
Other intangible assets	268	285
Intangible assets under development	2	11
Investment in associates and joint ventures	682	595
Financial Assets		
(i) Investments	181	_
(i) Other financial assets	35	26
Deferred tax assets	42	34
Other non-current assets	177	39
Non-current tax assets	15	31
Total- Non current asset	4,741	3,876
2. Current Assets		
Inventories	1,331	1,046
Financial Assets		
(i) Investments	6	12
(ii) Trade receivables	1,723	1,377
(iii) Cash and cash equivalents	121	202
(iv) Bank balance other than (iii) above	52	32
(v) Other financial assets	70	46
Other current assets	262	240
Total- Current asset	3,566	2,956
III. Assets classified as held for sale	2	
TOTAL ASSETS	8,309	6,832

	FY23	FY22	
Particulars	(Unaudited)	(Audited)	
EQUITY AND LIABILITIES			
Equity share capital	115	57	
Other equity	4,041	3,381	
Equity attributable to owners of the Company	4,156	3,438	
Non-controlling interest	278	326	
Total Equity	4,434	3,765	
1. Non-current liabilities			
<u>Financial Liabilities</u>			
(i) Borrowings	581	375	
(ii) Lease liabilities	121	111	
(iii) Other financial liabilities	54	33	
Provisions	92	85	
Deferred tax liabilities	49	62	
Other non current liabilities	26	58	
Total- Non current liabilities	922	725	
2. Current Liabilities			
Contract liabilities	63	116	
<u>Financial Liabilities</u>			
(i) Borrowings	670	446	
(ii) Lease liabilities	23	17	
(iii) Trade payables			
(a) Dues of micro & small enterprises	312	179	
(b) Dues of creditors other than micro & small enterprises	1,389	1,233	
(iv) Other financial liabilities	219	173	
Current tax liabilities	22	28	
Other current liabilities	176	87	
Provisions	79	64	
Total Current liabilities	2,952	2,342	
TOTAL Equity and Liabilities	8,309	6,832	





### **ABOUT UNO MINDA**





**Seats** 

**Telematics** 

#1

**Automotive Horns** 

**Alloy Wheels** 

**Blow Moulding** 

**Parts** 

**Automotive** 

**Switches** 

#2

**Reverse Parking** 

Sensor

**Speakers** 

**Airbags** 

**Air Filters** 

- Uno Minda Limited is one of the leading manufacturers of auto components domestically with leadership
  across key product segments. With 26+ Product Lines, 1500+ Business Partners and over 29,300
  employees, covering 50,000+ touch points, the company has 6 decades of experience in the Auto
  space
- The company has a well diversified product portfolio with marquee clientele, both globally and domestically.
- Continuously expanding capabilities through capacity expansion & partnerships with global majors.
- Product portfolio is well insulated from any foreseeable market disruptions, with an ICE-EV agnostic
  product portfolio and constantly increasing kit value, leading to higher wallet share with existing and
  potential clients.
- The company has been steadily growing its global presence through sustained capacity additions and channel expansions.
- Strong R&D focus and infrastructure helps in in-house product development and localization of products, with a team of 1022+ engineers, 394+ Patents and 381+ design registrations, with 85+ R&D technology projects underway
- Track record of robust financial performance and delivering strong shareholder returns, supported by reputed promoters with rich experience and backed by professional management team.
- Uno Minda over the years has diversified across product divisions (Acoustics, Switches, Castings, Lighting and others), segments (4Ws & 2Ws) and geographies (International & Domestic) and channels (replacement & OEM).

### **GLOBAL & DOMESTIC PRESENCE - UNO MINDA**



## Strategically located plants across all major auto hubs

#### **Overseas**



**6** Plants



6 Sales Offices



R&D & Engg Centers

#### **India**



67 Plants



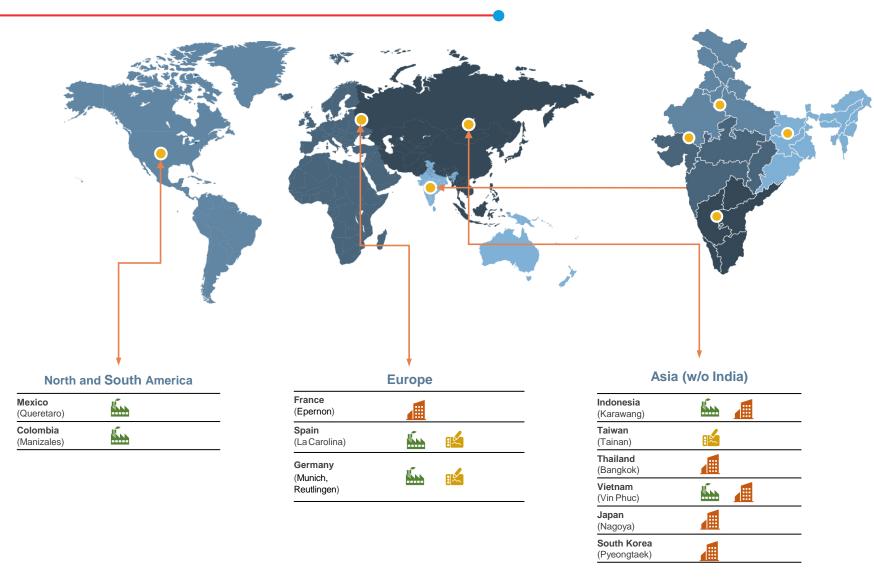
24 R&D Centers



Head Office



Registered Office



## **GLOBAL R&D Footprint**







30 R&D & Engg Centers Globally



**55** R&D **Technology Projects** 



104 Patent Granted 394 Patent Filed 381

**Design Registrations** 





- 300 Engineers
- **Embedded Electronics**
- Design Studio
- Pune, Gurugram, Hosur, Chennai





- 75 Engineers
- **Embedded Electronics**
- **Engineering Services**
- · 3 Locations: Munich, Regensburg and Reutlingen





- 30 Engineers
- Automotive Lighting Design



# **CREAT**

- 120 Engineers
- **Engineering Services for** Lighting Systems HiL-Testing
- Ingolstadt, Munich, Wolfsburg and Osnabrück

67 **Plants** 

**Manufacturing Location** 

**Plants** 

6 **R&D &** Engg Centers

**International Presence** 

6 Sales Offices

## **Environment, Social and Governance (ESG) Initiatives**







#### **Social**

Vision to enable Employee and Community Well-Being

#### **Corporate Governance**



- Water Management (Adhering to permissible water withdrawal limits, Installed STP, ETP & to implement a digital water management system)
- Waste Management (Manage all the waste in compliance with local regulations & process it through authorized recyclers)
- Energy & Emissions (13.38 MWp rooftop solar cells across 25 locations 26 MWp with the help of solar open access projects at 6 locations, reach 18% renewable energy use level by Mar 2023, use of LPG, Natural Gas, PNG & Biodiesel)



- and Skill Centres under Suman Nirmal Minda Charitable Trust, Covid-19 support programs, Vocational Trainings, Preventive healthcare & foster homes, Self help group, Support to government schools
- Employee Well Being: Documented occupational health and safety policy, Covid care centres, "Listen to act" culture, health care, disability and invalidity coverage ,paternal leave and retirement provisions.



 Policies governing our business: Adherence of regulatory compliances & Updates, Emerging workplace trends, global good practices and culture of diversity and inclusion



Ethics & compliances: Adhere to principles of conduct, anti-corruption policies, Helpline for all stakeholders



Economic Value Creation: Sustained economic value generation, Aim of 35% ROCE, target to market share of 30%



4W Switch Plant Pune

4W Alloy Wheel Plant Bawal



S.L Minda Memorial Hospital, Bagla – Haryana



The Suman Nirmal Minda School (TSNMS), Near Detroj, Gujrat



Uno Minda Covid Care Center, Gurgaon



Uno Minda Covid Care Center, Gurgaon



# THANK YOU.

#### **Corporate Office**

Uno Minda Ltd (Formerly known as Minda Industries Ltd)

Village Nawada Fatehpur, P.O. Sikanderpur Badda, Manesar, Gurgaon – 122004, India. For further information, please contact

Company

Uno Minda Ltd.

Mr. Ankur Modi
Head Corporate Finance and
Communication
amodi@unominda.com

**Investor Relations Advisors** 

**Strategic Growth Advisors Pvt. Ltd.** 

Mr. Jigar Kavaiya

<u>Jigar.kavaiya@sgapl.net</u> | www.sgapl.net









